

22-23 Climate Survey for Students

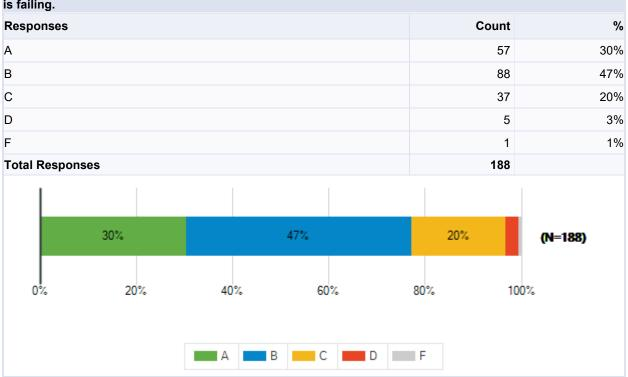
Survey Results

Wertheimer Middle School

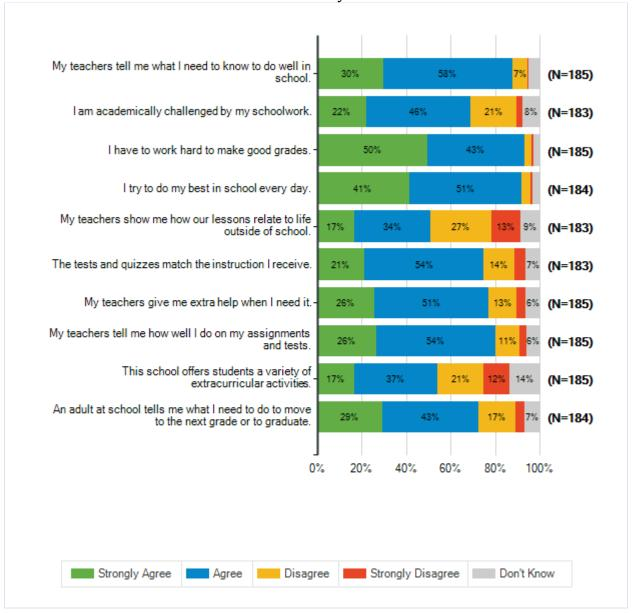
Lamar Consolidated ISD February 1 - March 21, 2023



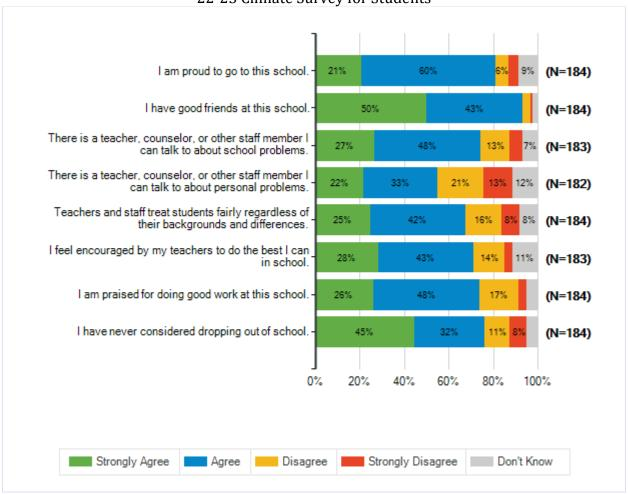
Students receive grades of A, B, C, D or F to report the quality of their work. What grade would you give the overall quality of the education at your school? On this scale, A represents outstanding, C is average and F is failing.



&r	bsp						
Нс	w strongly do you agree or d	lisagree wit	h each of th	e following sta	atements?		
		Strongly Agree	Agree	Disagree	Strongly Disagree	Don't Know	Total Responses
	My teachers tell me what I	55	107	13	1	9	
(a)	need to know to do well in school.	30%	58%	7%	1%	5%	185
	I am academically challenged	41	85	38	5	14	
(b)	by my schoolwork.	22%	46%	21%	3%	8%	183
	I have to want hand to make	92	80	6	2	5	
(c)	I have to work hard to make good grades.	50%	43%	3%	1%	3%	185
	I true to do mue boot in cobool	76	93	7	2	6	
(d)	I try to do my best in school every day.	41%	51%	4%	1%	3%	184
	My teachers show me how	31	62	50	24	16	
(e)	our lessons relate to life outside of school.	17%	34%	27%	13%	9%	183
	The tests and quizzes match	39	98	25	9	12	
(f)	the instruction I receive.	21%	54%	14%	5%	7%	183
	Musta a have sive was auton	48	94	24	7	12	
(g)	My teachers give me extra help when I need it.	26%	51%	13%	4%	6%	185
	My teachers tell me how well	49	99	20	6	11	
(h)	I do on my assignments and tests.	26%	54%	11%	3%	6%	185
	This school offers students a	31	69	38	22	25	
(i)	variety of extracurricular activities.	17%	37%	21%	12%	14%	185
	An adult at school tells me	54	79	31	7	13	
(j)	what I need to do to move to the next grade or to graduate.	29%	43%	17%	4%	7%	184



& ı	nbsp						
Н	ow strongly do you agree or d	lisagree wit	h each of th	e following sta	atements?		
		Strongly Agree	Agree	Disagree	Strongly Disagree	Don't Know	Total Responses
	I am proud to go to this	38	111	11	8	16	
(a)	school.	21%	60%	6%	4%	9%	184
	I have good friends at this	92	79	7	2	4	
(b)	I have good friends at this school.	50%	43%	4%	1%	2%	184
	There is a teacher, counselor,	49	87	24	10	13	
(c)	or other staff member I can talk to about school problems.	27%	48%	13%	5%	7%	183
	There is a teacher, counselor, or other staff member I can	40	60	38	23	21	
(d)	talk to about personal problems.	22%	33%	21%	13%	12%	182
	Teachers and staff treat students fairly regardless of	46	78	30	15	15	
(e)	their backgrounds and differences.	25%	42%	16%	8%	8%	184
	I feel encouraged by my	52	78	26	6	21	
(f)	teachers to do the best I can in school.	28%	43%	14%	3%	11%	183
	Lam praised for doing good	48	88	32	7	9	
(g)	I am praised for doing good work at this school.	26%	48%	17%	4%	5%	184
	Lhave never considered	82	58	21	14	9	
(h)	dropping out of school.	45%	32%	11%	8%	5%	184
	I have never considered	82	58	21	14	9	

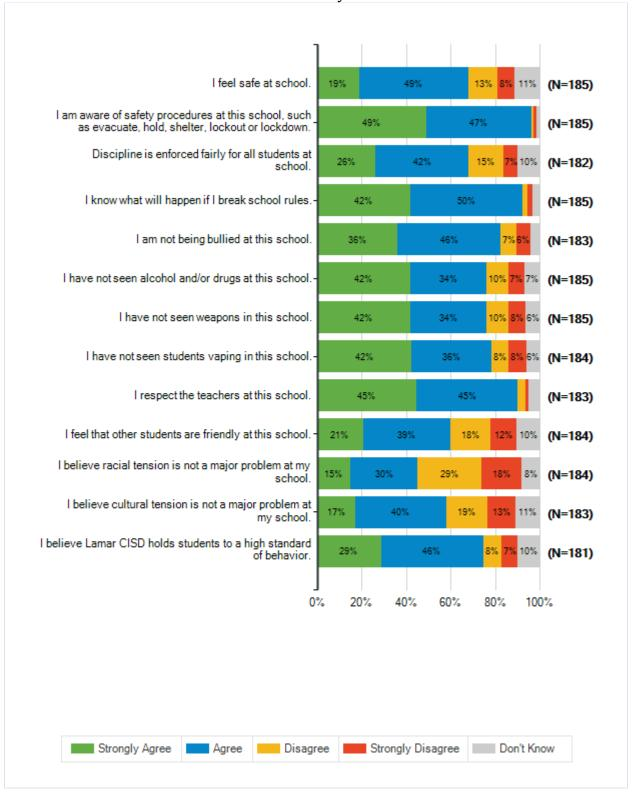


Нс	ow strongly do you agree or d	lisagree wit	h each of the	e following st	atements?		
	ow shoright do you agree of e	Strongly Agree	Agree	Disagree	Strongly Disagree	Don't Know	Total Response
	I receive support that	33	96	27	6	22	
a)	addresses my individual needs.	18%	52%	15%	3%	12%	184
	I receive the support I need to	62	84	17	6	14	
b)	prepare for the next grade level/life after high school.	34%	46%	9%	3%	8%	183
		43	104	19	6	14	
c)	My teacher(s) is/are available when needed.	23%	56%	10%	3%	8%	186
		53	71	31	12	17	
d)	I adapt to changes easily.	29%	39%	17%	7%	9%	184
		36	66	39	26	19	
e)	I handle frustrations well.	19%	35%	21%	14%	10%	186
	I can complete all my	46	93	30	4	12	
t)	assignments in a timely manner.	25%	50%	16%	2%	6%	185
	I receive support that addres			18%	52%	15% 12% (N=184)
	I receive the support I ne grade le	ed to prepare evel/life after l	for the next high school.	34%	46%	9% 8% (N=183)
	My teacher(s) is/ar	e available w	hen needed	23%	56%	10% 8% (N=186)
	I	adapt to cha	nges easily	29%	39%	17% <mark>7%</mark> 9% (N=184)
		l handle frust	rations well	19% 35	3% 21%	14% 10% (N=186)
	I can complete all my assign	ments in a tim	nely manner	25%	50%	16% 6% (N=185)
] 0%	s 20% 4	10% 60%	80% 100%	,
	Strongly Agree	Agree	Disagre	e Strong	gly Disagree	Don't Know	v

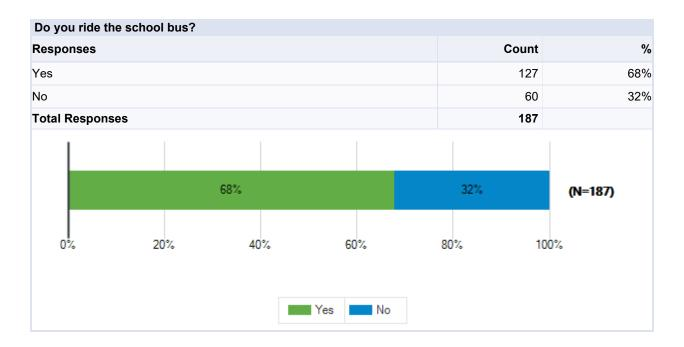
&r	nbsp						
Нс	ow strongly do you agree or d	lisagree with	each of the	following sta	tements?		
		Strongly Agree	Agree	Disagree	Strongly Disagree	Don't Know	Total Responses
	A principal, teacher, guidance counselor, or college &	0	0	0	0	0	
(a)	career facilitator has given me advice on how to apply for scholarships.	0%	0%	0%	0%	0%	0
	A principal, teacher, guidance counselor, or college & career facilitator has given	0	0	0	0	0	
(b)		0%	0%	0%	0%	0%	0
	A principal, teacher, guidance counselor, or college &	0	0	0	0	0	
(c)	career facilitator has explored post-high school career and education paths with me.	0%	0%	0%	0%	0%	0
	TI	here were n	o response	es to this qu	estion.		

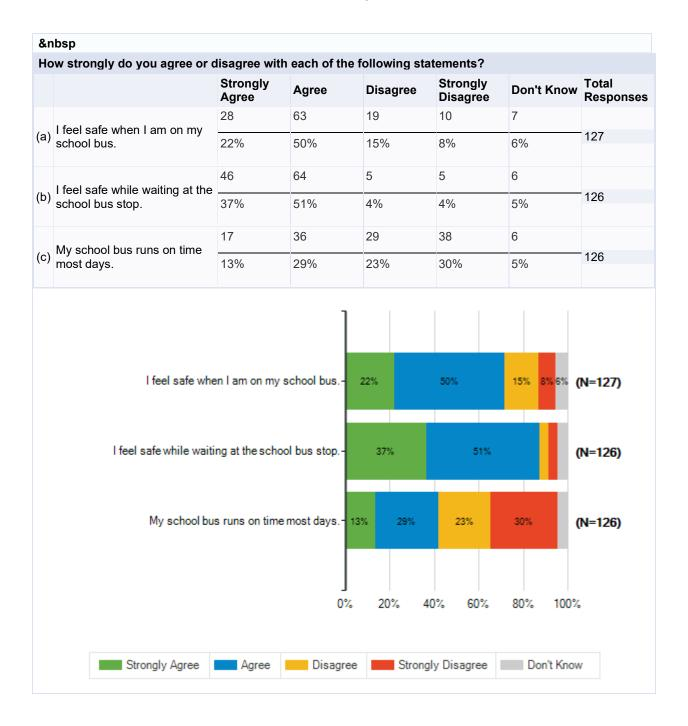
How strongly do you agree or disagree with each of the following statements? **Strongly** Strongly Total Agree Disagree **Don't Know** Responses Agree Disagree 82 9 87 4 3 My parents/guardians ask me about my day at school. 185 47% 5% 44% 2% 2% 32 42 90 10 12 My parents/guardians (b) participate in school activities 186 23% 48% 17% 5% 6% with me. My parents/guardians 59 85 19 5 17 (c) communicate with my teachers about how I am 185 32% 46% 10% 3% 9% doing in school. My parents/guardians or 90 75 5 8 other family members help 185 me with my homework if I 49% 41% 4% 3% 4% ask. My parents/guardians ask me about my day at school. -47% (N=185) My parents/guardians participate in school activities 23% (N=186)with me. My parents/guardians communicate with my teachers 32% (N=185)about how I am doing in school. My parents/guardians or other family members help me 49% (N=185)with my homework if I ask. 0% 20% 40% 60% 80% 100% Strongly Agree Agree Disagree Strongly Disagree Don't Know

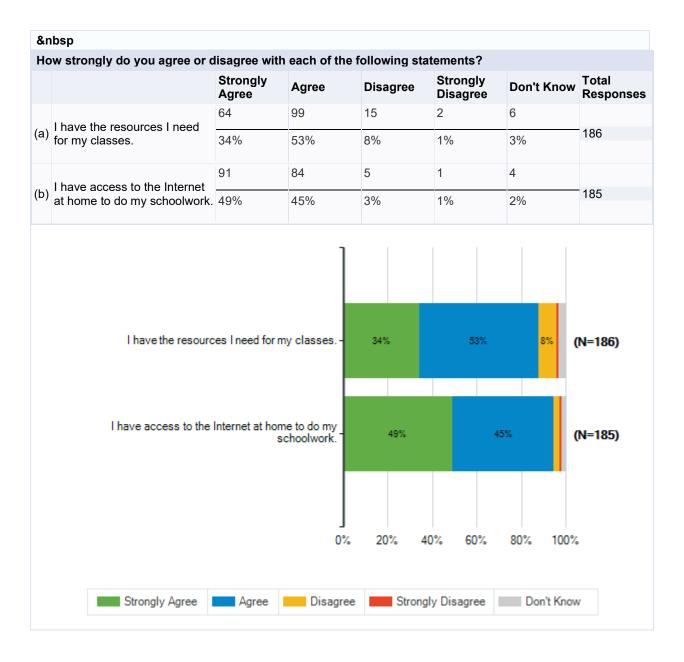
	bsp						
Ho	w strongly do you agree or d	isagree with Strongly			stements? Strongly		Total
		Agree	Agree	Disagree	Disagree	Don't Know	Responses
		35	91	24	14	21	
(a)	I feel safe at school.	19%	49%	13%	8%	11%	185
	I am aware of safety procedures at this school,	91	87	2	2	3	
(b)	such as evacuate, hold, shelter, lockout or lockdown.	49%	47%	1%	1%	2%	185
	Discipling is enforced fairly	48	76	28	12	18	
(c)	Discipline is enforced fairly for all students at school.	26%	42%	15%	7%	10%	182
	I know what will happen if I	78	93	4	4	6	
(d)	break school rules.	42%	50%	2%	2%	3%	185
	I am not being bullied at this	66	85	13	11	8	
(e)	school.	36%	46%	7%	6%	4%	183
(5)	I have not seen alcohol	78	63	18	13	13	405
(f)	and/or drugs at this school.	42%	34%	10%	7%	7%	185
, ,	I have not seen weapons in	78	63	18	14	12	
(g)	this school.	42%	34%	10%	8%	6%	185
	I have not seen students	78	66	14	15	11	
(h)	vaping in this school.	42%	36%	8%	8%	6%	184
	I respect the teachers at this	82	83	6	3	9	
(i)	school.	45%	45%	3%	2%	5%	183
	I feel that other students are	38	72	33	22	19	
(j)	friendly at this school.	21%	39%	18%	12%	10%	184
41.	I believe racial tension is not	28	55	53	33	15	404
(K)	a major problem at my school.	15%	30%	29%	18%	8%	184
/• :	I believe cultural tension is	32	74	34	23	20	100
(1)	not a major problem at my school.	17%	40%	19%	13%	11%	183
	I believe Lamar CISD holds	52	83	15	13	18	
(m)	students to a high standard of behavior.	29%	46%	8%	7%	10%	181

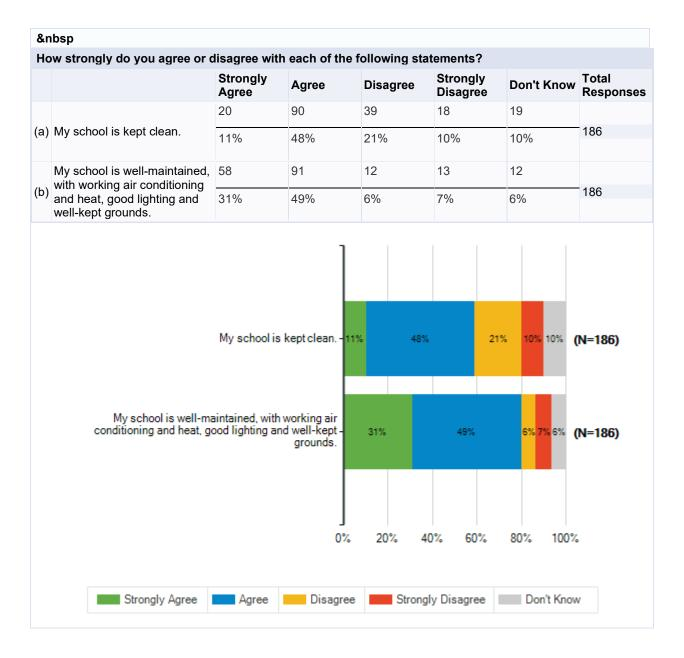


	llying						
		Strongly Agree	Agree	Disagree	Strongly Disagree	Don't Know	Total Responses
	If I tell a teacher or other adult that someone is bullying me,	62	64	22	13	22	
a)	that person will do something to help.	34%	35%	12%	7%	12%	183
	Students here make it clear	34	50	44	35	21	
b)	that bullying is not tolerated.	18%	27%	24%	19%	11%	184
	Teachers here make it clear	84	72	17	4	6	
c)	that bullying is not tolerated.	46%	39%	9%	2%	3%	183
	If I tell a teacher or oti bullying me, that person v	her adult that will do someth	someone is ning to help.	34%	35%	12% 7% 12% (N=183)
	If I tell a teacher or oth bullying me, that person v Students here make it	will do someth	ning to help. T	34% 18% 27%			N=183) N=184)
	bullying me, that person v Students here make it	will do someth	ning to help. The state of the				-
	bullying me, that person v	will do someth	ning to help. The state of the			19% 11% (-
	bullying me, that person v Students here make it	will do someth	llying is not tolerated.	18% 27%	24%	19% 11% (N=184)
	bullying me, that person v Students here make it	will do someth	llying is not tolerated.	18% 27% 46%	24%	19% 11% (N=184) N=183)



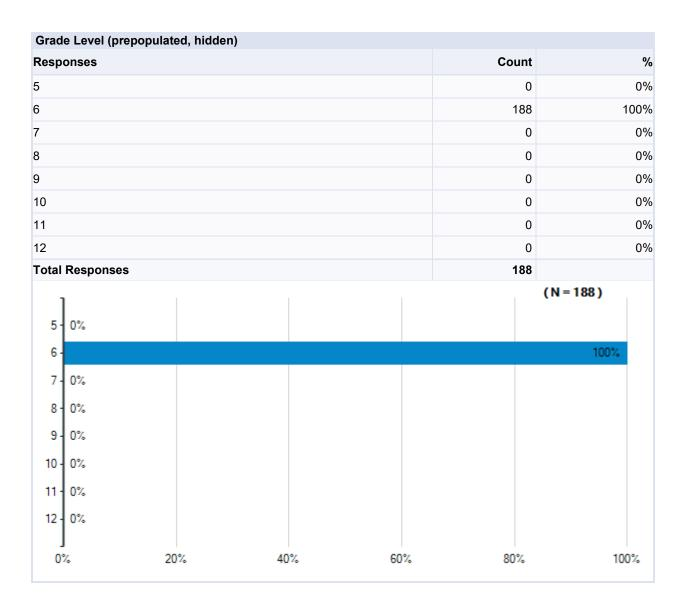


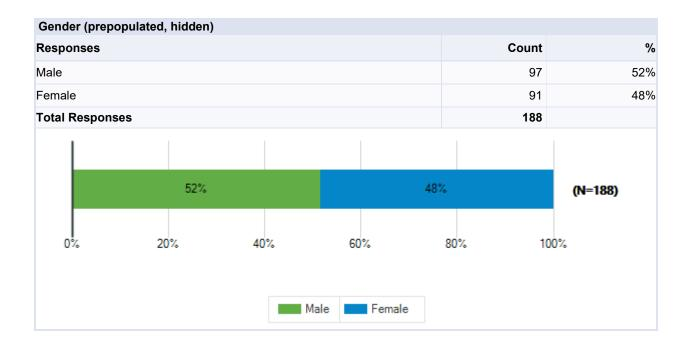


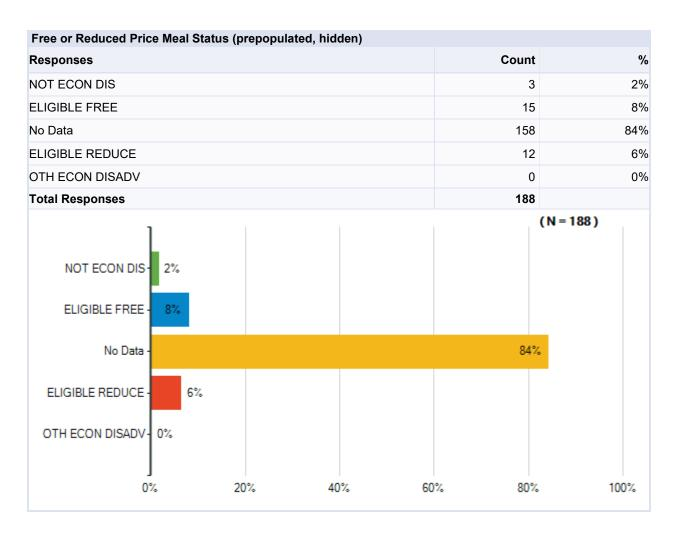


Overall Perceptions of Equity Thinking about Lamar CISD, how strongly do you agree or disagree with each of the following statements? **Strongly** Strongly **Total** Agree Disagree **Don't Know** Agree Disagree Responses 64 77 9 5 30 All students have equitable 185 (a) access and opportunity to 35% 5% 42% 3% 16% succeed. 3 51 74 9 47 The district distributes (b) resources equitably to all 184 28% 40% 5% 2% 26% schools in the district. The campus equitably 49 76 5 5 49 represents students and (c) families of diverse 184 27% 41% 3% 3% 27% backgrounds. 39 64 10 4 67 (d) Curriculum materials are culturally diverse. 184 21% 35% 5% 2% 36% All students have equitable access and opportunity to 35% 42% 16% (N=185)succeed. The district distributes resources equitably to all 28% 40% 26% (N=184)schools in the district. The campus equitably represents students and families 27% 27% (N=184)of diverse backgrounds. Curriculum materials are culturally diverse. 36% (N=184) 0% 20% 40% 60% 80% 100% Agree Strongly Agree Disagree Strongly Disagree Don't Know

Culture and Climate Thinking about your school, how strongly do you agree or disagree with each of the following statements? Strongly Strongly Total Agree Disagree **Don't Know** Agree Disagree Responses 78 76 7 25 1 School leaders and staff at (a) my school are welcoming to 187 42% 41% 4% 1% 13% families of all cultures. School leaders and staff at 70 78 8 3 28 my school are welcoming to 187 families of all economic 37% 42% 4% 2% 15% backgrounds. School leaders and staff at 77 79 9 4 18 my school are welcoming to (c) families of all 187 41% 42% 5% 2% 10% races/ethnicities. 74 82 5 2 23 School leaders and staff at (d) my school are welcoming to 186 40% 44% 3% 1% 12% families of all religions. School leaders and staff at 75 81 4 23 my school are welcoming to 187 families who speak 40% 43% 2% 2% 12% languages other than English. School leaders and staff at my school are welcoming to 42% 41% 13% (N=187)families of all cultures. School leaders and staff at my school are welcoming to (N=187) 37% 15% families of all economic backgrounds. School leaders and staff at my school are welcoming to 41% 42% 10% (N=187)families of all races/ethnicities. School leaders and staff at my school are welcoming to 40% 44% 12% (N=186)families of all religions. School leaders and staff at my school are welcoming to 40% 43% (N=187)families who speak languages other than English. 0% 20% 40% 60% 80% 100% Strongly Agree Agree Disagree Strongly Disagree



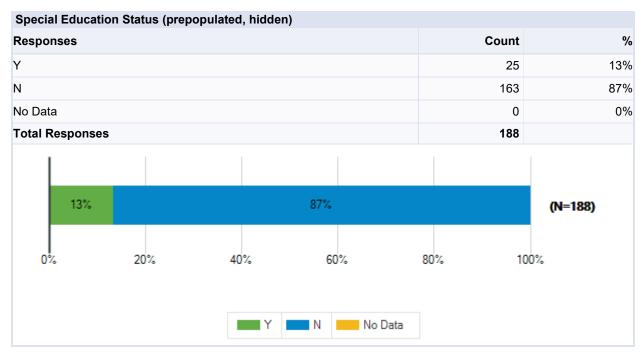


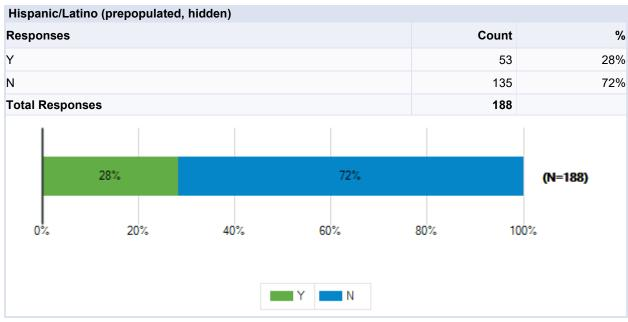


Language Spoken at Home(prepopulated, hidden)	Count	%
Responses		
AFRIKAANS	1	1%
AKAN	0	0%
ALBANIAN, TOSK	0	0%
AMHARIC	0	0%
ARABIC	2	1%
BALINESE	0	0%
BENGALI	1	1%
BOSNIAN	0	0%
BURMESE	0	0%
CAMBODIAN	0	0%
CANTONESE	0	0%
CEBUANO	0	0%
CHAOCHOW/TEOCHIU	0	0%
CHINESE	0	0%
CROATIAN	0	0%
CROW	0	0%
CZECH	0	0%
EFIK	0	0%
ENGLISH	141	75%
ESKIMO	0	0%
ESTONIAN	0	0%
ETHIOPIC	0	0%
EWE	0	0%
FARSI	2	1%
FINNISH	0	0%
FRENCH	2	1%
FUKIEN/HOKKIEN	0	0%
GERMAN	0	0%
GUJARATI	1	1%
HAINANESE	0	0%
HAITIAN-CREOLE	0	0%
HAKKA	0	0%
HAUSA	0	0%
HEBREW	0	0%
HINDI	1	1%
HUNGARIAN	0	0%
IBO/IGBO	3	2%

22 25 diffiate but vey for betweenes		
INDONESIAN	0	0%
ITALIAN	0	0%
JAPANESE	0	0%
KACHE	0	0%
KONKANI	0	0%
KOREAN	0	0%
KRIO	0	0%
KURDISH	0	0%
LAOTIAN	0	0%
LINGALA	0	0%
LITHUANIAN	0	0%
LUGANDA	0	0%
MALAY	0	0%
MALAYALAM	0	0%
MANDARIN	2	1%
MANDE	0	0%
MARATHI	0	0%
NATIVE AMERICAN LANGUAGES	0	0%
NEPALI	0	0%
NORWEGIAN	0	0%
No Data	0	0%
ORIYA	0	0%
OTHER LANGUAGES	1	1%
PANJABI	0	0%
PASHTO	1	1%
PILIPINO	0	0%
POLISH	0	0%
PORTUGUESE	0	0%
RUSSIAN	0	0%
SAMOAN	0	0%
SERBIAN	0	0%
SHANGHAI	1	1%
SHONA	0	0%
SIKKIMESE	0	0%
SINDHI	0	0%
SINHALESE	0	0%
SOMALI	0	0%
SOTHO	0	0%
SPANISH	18	10%
SWAHILI	0	0%
SWEDISH	0	0%

TAIWANESE/FORMOSAN/MIN NAN	1	1%
TAMIL	0	0%
TELUGU	0	0%
THAI	0	0%
TIBETAN	0	0%
TIGRINYA	1	1%
TIWA	0	0%
TURKISH	0	0%
UKRAINIAN	0	0%
URDU	3	2%
VIETNAMESE	4	2%
YORUBA	2	1%
Total Responses	188	





Race/Ethnicity (prepopulated, hidden)		
Responses	Count	%
Vhite	100	53%
sian	32	17%
merican Indian or Alaskan Native	2	1%
lack or African American	53	28%
lative Hawaiian or Other Pacific Islander	1	1%
otal Responses	188	
Asian - 17% American Indian or Alaskan Native - 1% Black or African American - 28% Native Hawaiian or Other Pacific Islander - 1%	%	

